

RHAPSODY

COMPOSITE CARRIAGE DOORS FOR THE PERFORMANCE OF A LIFETIME

COMPOSITE



THE RHAPSODY DIFFERENCE

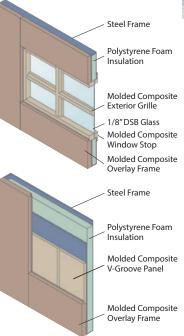
Few doors are as attractive and durable as a Rhapsody. Low-maintenance, prefinished faux hardwood exteriors limit frequent staining or painting, so the doors look great for years. Lightweight composite facing eases strain on door hardware, springs and operator systems—and two-sided insulated steel frames are strong and energy efficient.


Rhapsody doors are molded in the subtle textures and patterns of select Sapele Mahogany hardwood. With no exterior fasteners, outer surfaces show no unsightly nail or screw holes. A wide selection of finishes and carriage house designs make Rhapsody perfect for high-end architectural treatments. With available custom painting, it's even more versatile.

Rhapsody's special heat-reflective finishes excel for installations in beach, lakefront and coastal locales. Unlike common vinyl models, Rhapsody doors, with these precision-engineered finishes, minimize solar heat gain. The finishes are formulated to stand up well under demanding environments, no matter where they are installed.



RHAPSODY CONSTRUCTION DETAIL






STYLES

Rhapsody is available in standard and custom sizes (custom requires a sketch to Artisan) in swing, trifold, and barn (solid top)















American Walnut **Dusty Mahogany**

Driftwood Espresso







Golden Oak Burnt Oak







Colonial Mahogany

Royal Cherry

Driftwood



Driftwood Mocha



Van Dyke Black

FINISHING

Factory Finishing

Rhapsody doors are available in a spectrum of heat-reflective colors — seven stains, three Driftwood tones, and Designer White, and custom paint colors. Our precision-engineered finishes minimize solar heat gain. Our finishes are formulated to stand up well under demanding environments, no matter where they are installed.

DOOR SPECIFICATIONS

- 3/4" Faux Sapele Mahogany molded composite facing over 1-3/8" insulated steel blank, for a nominal thickness of 2-1/8"
- R-9 Insulation
- Panel options include Flat (FP), Raised/Recessed (RRP), or V-Groove (VG).
- Z-Buck, V-Buck, or Cross Buck trim boards.
- Simulated divided lite glass options include DS Clear, insulated, and specialty glasses.



NOTE: Doors that are west or south facing and are painted dark colors that have an LRV (Light Reflectance Value) of 20 or less, will VOID our manufacturer's warranty.

