

AF-PS-V-ZB, Mocha

AMERICAN FARMHOUSE DOOR SPECIFICATIONS

Construction Details

- Steel-insulated R8 frame sections with Thermal Break
- Standard R8 section thickness:
 - Plank Style: 17/8"
 - Swing Style: 2 3/8"
- Optional R18 section thickness:
 - Plank Style: 2 1/2"
 - Swing Style: 3"
- Facing (planks) are molded 1/2" thick urethane with prime finish, adhered to base sections using an industrial adhesive process.
- Aluminum bottom retainer with U-shaped floor seals.

Hardware

- High-cycle torsion springs, oil-tempered, 20,000 cycles.
- Heavy-duty track with 15-inch radius standard.
- 11 gauge heavy-duty hinges.
- 10 ball nylon rollers.
- Optional powder-coated track and hardware.

Window Options

- Square, rectangular, or arched.
- 1/8" clear double strength glass.
- Specialty 1/2" insulated, and tempered glass available.

Finish Options

- Solid Colors
- Barnwood Accents
- Driftwood Accents
- Custom Colors


Accessories

- Matching door stops with integral seals.
- Decorative hardware available.

Guaranteed Quality

- 5-year guarantee on finishes.
- 5-year guarantee against delamination.
- 3-year guarantee on operating hardware. (hinges, rollers, springs, and cables)







WHY CHOOSE THE AMERICAN FARMHOUSE?

The American Farmhouse simulates the look and feel of authentic barn wood to add elegance to any home. And like all of our doors, they're painstakingly crafted by hand to ensure architectural excellence of the highest quality.

THE AMERICAN FARMHOUSE SERIES IS:

- Bug-resistant.
- Moisture-resistant.
- Rot-resistant.
- Virtually maintenance-free.
- Lightweight for less stress on garage door openers.
- An affordable option with a sophisticated look.
- More UV-resistant than traditional door finishes.



AF-PS-V-16L 4/4 with Wide Bottom Boards, Pewter Green



AF-SW-2VP-XB full, Color: Barn Red Driftwood





AMERICAN FARMHOUSE FEATURES

Uncompromising Artisan Quality.

The American Farmhouse series is handcrafted the Artisan way, so you can count on the best garage doors available.

Standard & Custom Sizes Available.

Specify your door size to fit new construction or your remodeling needs. Single and double doors are available to fit any home.

Substantial & Strong.

American Farmhouse doors are made from highdensity urethane for a solid product that can withstand the elements.

Elegant Design.

The authentic look and feel of American Farmhouse makes it perfect for anyone looking to add curb appeal to their home.

Attractive Window Styles.

Choose from windows and lites in a variety of configurations to completely customize the look of your American Farmhouse garage door.

Decorative Hardware.

All of our attractive door accessories are compatible with the American Farmhouse series.



A MYRIAD OF COLORS FOR EVERY STYLE

The American Farmhouse series is available in a variety of shades in three unique finishes: solid, driftwood, and barnwood. For more information on custom finishes not shown here, contact Artisan.

GREENS BLUES **CLASSICS & NEUTRALS** Sage Green SOLID Heritage Blue **SOLID** Galaxy Blue SOLID Starry Night SOLID Harbor Fog Naval Acacia Haze Pewter Green Baltic Blue Barn Red Pewter Gray Spinnaker Gray White Midnight Gray Mocha Espresso SOLID SOLID SOLID SOLID SOLID SOLID SOLID BARNWOOD BARNWOOD BARNWOOD Heritage Blue DRIFTWOOD Harbor Fog **DRIFTWOOD** Acacia Haze Pewter Green Baltic Blue Naval Galaxy Blue Sage Green Starry Night Pewter Gray Spinnaker Gray Gray Black DRIFTWOOD DRIFTWOOD DRIFTWOOD DRIFTWOOD DRIFTWOOD DRIFTWOOD DRIFTWOOD DRIFTWOOD BARNWOOD BARNWOOD


PLANK STYLE DOOR DESIGNS

We offer several different plank style doors to suit your unique preferences. These include horizontal and vertical options with several trim styles.

Plank Style Base



Plank Style - Horizontal AF-PS-H




Plank Style - Vertical AF-PS-V

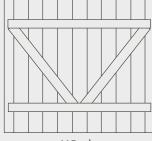


Plank Style - Alternating Width AF-PS-V-AWB

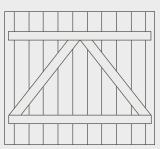
PANEL STYLE OPTIONS



Cross Rails AF-PS-V-CR2

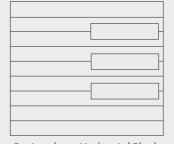


V Bucks AF-PS-V-VB

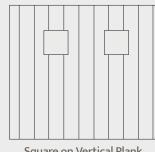


Z Bucks AF-PS-V-ZB


PANEL STYLE WINDOW OPTIONS



Rectangle on Horizontal Plank AF-PS-H-3RL



Square on Vertical Plank AF-PS-V-2LSQ



Square Window Options

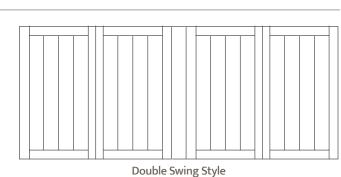
SWING STYLE DOOR DESIGNS

Our swing style doors replicate the look of historic carriage house doors. You can choose from single and double options with a variety of trim styles.

Swing Style Base

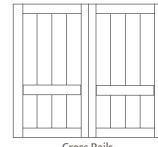


Single Swing Style AF-SW-2P-V

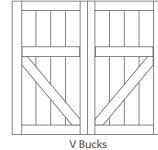


AF-SW-4P-FCP

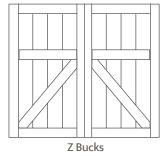
SWING STYLE OPTIONS



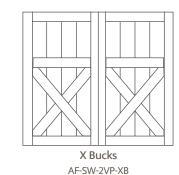
Cross Rails AF-SW-2VP-CR



AF-SW-2VP-VB



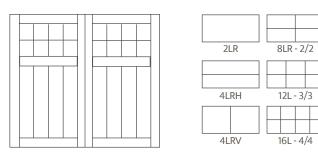
AF-SW-2VP-ZB



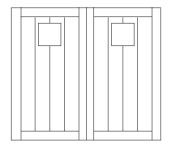
2LSQ

4LSQV

SWING STYLE WINDOW OPTIONS



Full Glass Window Frame Rectangular Options AF-SW-2VP-16L



Vertical Plank Square Window Options AF-SW-2VP-2LSQ



4LSQH

8LSQV